

G OPEN ACCESS

Citation: Rattay P, Michalski N, Domanska OM, Kaltwasser A, De Bock F, Wieler LH, et al. (2021) Differences in risk perception, knowledge and protective behaviour regarding COVID-19 by education level among women and men in Germany. Results from the COVID-19 Snapshot Monitoring (COSMO) study. PLoS ONE 16(5): e0251694. https://doi.org/10.1371/journal. pone.0251694

Editor: Holly Seale, University of New South Wales, AUSTRALIA

Received: January 30, 2021

Accepted: May 3, 2021

Published: May 12, 2021

Copyright: © 2021 Rattay et al. This is an open access article distributed under the terms of the Creative Commons Attribution License, which permits unrestricted use, distribution, and reproduction in any medium, provided the original author and source are credited.

Data Availability Statement: The data from the COVID-19 Snapshot Monitoring (COSMO) are stored in the repository PsychArchives (https://doi. org/10.23668/psycharchives.2776) and are made available to scientists upon request. Requests should be submitted to the COSMO consortium by contacting Prof. Dr. Cornelia Betsch, University of Erfurt, Nordhäuser Str. 63, 99089 Erfurt, Germany (cornelia.betsch@unierfurt.de). RESEARCH ARTICLE

Differences in risk perception, knowledge and protective behaviour regarding COVID-19 by education level among women and men in Germany. Results from the COVID-19 Snapshot Monitoring (COSMO) study

Petra Rattay^{1*}, Niels Michalski¹, Olga Maria Domanska¹, Anna Kaltwasser¹, Freia De Bock², Lothar H. Wieler¹, Susanne Jordan¹

1 Robert Koch Institute, Berlin, Germany, 2 Federal Centre for Health Education, Cologne, Germany

* P.Rattay@RKI.de, rattayp@rki.de

Abstract

The main strategy for combatting SARS-CoV-2 infections in 2020 consisted of behavioural regulations including contact reduction, maintaining distance, hand hygiene, and mask wearing. COVID-19-related risk perception and knowledge may influence protective behaviour, and education could be an important determinant. The current study investigated differences by education level in risk perception, knowledge and protective behaviour regarding COVID-19 in Germany, exploring the development of the pandemic over time. The COVID-19 Snapshot Monitoring study is a repeated cross-sectional online survey conducted during the pandemic in Germany from 3 March 2020 (waves 1-28: 27,957 participants aged 18-74). Differences in risk perception, knowledge and protective behaviour according to education level (high versus low) were analysed using linear and logistic regression. Time trends were accounted for by interaction terms for education level and calendar week. Regarding protective behaviour, interaction terms were tested for all risk perception and knowledge variables with education level. The strongest associations with education level were evident for perceived and factual knowledge regarding COVID-19. Moreover, associations were found between low education level and higher perceived severity, and between low education level and lower perceived probability. Highly educated men were more worried about COVID-19 than those with low levels of education. No educational differences were observed for perceived susceptibility or fear. Higher compliance with hand washing was found in highly educated women, and higher compliance with maintaining distance was found in highly educated men. Regarding maintaining distance, the impact of perceived severity differed between education groups. In men, significant moderation effects of education level on the association between factual knowledge and all three protective behaviours were found. During the pandemic, risk perception and protective behaviour varied greatly over time. Overall, differences by education level were relatively small. For risk communication, reaching all population groups irrespective of education level is critical.

Funding: The COSMO study is funded by the University of Erfurt, the Leibniz Center and the Robert Koch Institute as well as by the Klaus Tschira Foundation. All authors are employees of the Robert Koch Institute or of the Federal Centre for Health Education, both federal institutes within the portfolio of the German Federal Ministry of Health. The funders had no role in analysis or preparation of the manuscript.

Competing interests: The authors have declared that no competing interests exist.

Introduction

Since the beginning of 2020, the COVID-19 pandemic has been severely impacting global health [1]. As in many other countries, Germany has seen an increase in the number of SARS--CoV-2 infections and has attempted to reduce the spread of the COVID-19 pandemic through targeted containment measures implemented by national government and local authorities [2]. In 2020, when vaccinations were not yet available for a large proportion of the population, the response focused on non-pharmaceutical public health measures [3]. The official German containment strategy in 2020 was based on three main non-pharmaceutical measures communicated by the distance-hygiene-mask (DHM) formula [4], conveying the key directives for individual behaviour: (1) maintaining a physical distance of 1.5 meters (D), (2) following hygiene rules (H) and (3) wearing non-medical face masks (community masks) in crowded public spaces and where maintaining distance is impossible (M). Because containment measures for maintaining distance and wearing face masks were enforced in Germany for the first time, the population had to become accustomed to these new protective health behaviours.

Theoretical background

The individual application of new forms of protective behaviour to contain COVID-19 rests on individual (informed) decisions to follow the given rules. Mainly cognitive and affective processes, but also social processes, drive the acceptance of the rules which enable information reception and influence risk perception [5]. According to Betsch [6, p.7] risk perception is "the process of constructing a subjective judgement about the risk of an option". In the case of COVID-19, two dimensions of risk perception must be considered. First, the cognitive perception of the risk of infection by SARS-CoV-2 and of falling ill with COVID-19 are regarded as the infection probability and severity of the disease, respectively. The second dimension, affective risk perception, focuses on affective states, such as worries, fear and anxiety about being infected or getting sick. In the context of infectious diseases, risk is defined and operationalized with regard to the relevance of cognitive and affective aspects [7]. In numerous studies of previous epidemics and the current COVID-19 pandemic, risk perception is reported to be an essential factor influencing protective behaviour [8, 9].

To establish protective behaviour in the population during epidemics, risk perception is only one influencing dimension that is regarded as relevant based on psychological models of behaviour change, such as the Health Belief Model (HBM) [10], Protection Motivation Theory (PMT) [11], or motivational approaches for changing health behaviour. One further important factor is knowledge [12]. For this reason, studies of protective behaviour during epidemics also include knowledge, and have conducted knowledge-attitude-practice (KAP) surveys; in this context, attitude refers to perceived risk, and practice refers to protective behaviour [e.g., 13, 14]. Previous studies of COVID-19 protective behaviour that take knowledge into account have consistently found a positive association between knowledge level and adherence to COVID-19 protective behaviour [13, 15, 16].

For an appropriate response to the COVID-19 pandemic, media play an important role in risk communication, conveying information about the virus, contamination and treatment, as well as protective behaviour and applicable rules. Protective behaviour in the population is thought to be more in line with media coverage than the actual spread of an epidemic ("Pandemic Public Health Paradox") [17]. In addition, studies of previous epidemics and the COVID-19 pandemic have revealed that media coverage can substantially influence public risk perception [18, 19] and protective behaviour [18, 20]. However, in the current COVID-19 pandemic, the role of perceived adequacy of media coverage has not yet been analysed in detail

in the context of KAP surveys. Faasse and Newby reported results indicating that closely following media coverage is a predictor of protective behaviour [20].

Furthermore, the COVID-19 pandemic has demonstrated that the spread and burden of infectious diseases, as well as the side effects of containment measures, are unevenly distributed along lines of social deprivation, and have the potential to further increase socially-related health inequalities [21]. Social determinants, such as education, as well as gender and age, have also been either neglected or minimally considered in psychological models of behaviour change [10–12], even though behaviour-based prevention measures frequently struggle to reach population groups with the greatest need, further increasing health inequalities (prevention dilemma) [22]. Studies of the COVID-19 pandemic that consider education may therefore also provide insights for the further development of models to explain protective behaviour.

State of research regarding differences by education level

Meanwhile, many previous studies have analysed knowledge, risk perception, and protective behaviour regarding COVID-19 during the pandemic. However, in many of these studies, differences according to the education level of respondents are neglected [23–36]. In some studies, educational differences have been reported.

Regarding <u>knowledge</u> about COVID-19, several studies have reported a positive association with education level [13, 14, 37–42]. However, in terms of <u>risk perception</u>, the findings of previous studies on differences by education level have been inconsistent. Some studies reported no differences in risk perception by education level [43–46]. In addition, although some studies found higher levels of perceived severity in study participants with little or no educational qualifications compared with highly educated individuals [47, 48], other studies reported that people with lower levels of education more often considered themselves to be at a lower risk of becoming infected with COVID-19 [37, 48]. Regarding protective behaviour against COVID-19, several studies found no differences by education level [20, 44, 49–51]. In contrast, other studies reported that individuals with lower levels of education were less likely to adhere to COVID-19 safety recommendations [39–41, 52]. Furthermore, some studies reported different patterns of associations with education level for various protective behaviours [37, 53]. Ciancio et al. [48] tested for interaction effects between education level and age, and found that educational differences were evident only among older people, with college-educated older individuals practicing social distancing significantly more often than non-college-educated older individuals.

To date, only a few studies have explicitly focused on education-related differences in risk perception, knowledge and protective behaviour regarding COVID-19. Findings have been relatively ambiguous, and only comparable to a limited extent. Moreover, differences between women and men in the associations between education and risk perception, knowledge and protective behaviour have not yet been examined in sufficient depth. Almost all previous studies in this area only covered the early months of the pandemic in 2020, and have tended to examine relatively small samples. Associations may also vary from country to country, depending on the educational system, the risk communication strategy, and the imposed protective measures [45]. Therefore, it must be acknowledged that results from other–especially non-Western–countries cannot simply be transferred to Germany. In addition, the course of the pandemic and protection measures, which are often adjusted, could be expected to influence risk perception, knowledge and protective behaviours [54, 55].

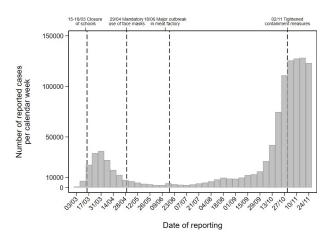
The German context: The development of SARS-CoV-2 infections in 2020

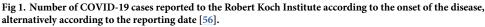
In Germany, from the beginning of the pandemic in March until September, the numbers of SARS-CoV-2 infections have been considerably smaller compared with most other

Western European countries (cf. Fig 1). By 24 November 2020, 942,687 infections (cumulative) with SARS-CoV-2 and 14,361 deaths due to COVID-19 were reported in Germany in total [56]. The first death due to COVID-19 in Germany was recorded on 09 March 2020. From the beginning of March, the numbers of new infections increased substantially. In mid-March, childcare centres, schools, restaurants and stores were closed (except for daily needs). On 23 March 2020, the federal government and federal states implemented comprehensive restrictions of social contacts. Meetings of more than two persons were prohibited, with the exception of persons living in the same household. In public, a minimum distance of 1.5 meters had to be maintained. After the rate of new infections slowly dropped over the course from mid-March to late April, the contact restrictions were released at the end of April. However, the obligation to wear a mask to cover mouth and nose in certain places and situations (e.g., in stores, public transport, and public buildings) was permanently introduced in all federal states, accompanied by the DHM formula. After relatively few new SARS-CoV-2 infections from May to September 2020, an increase in infections has been recorded since October 2020. Due to an accelerated increase of transmissions in October 2020 with a nationwide 7-day incidence of 110.9 cases per 100,000 population on 31 October, the federal and state governments agreed to introduce tightened regulations on gatherings and mask wearing, effective from 2 November 2020, initially until the end of November. As daily incidence did not drop considerably, these measures have been extended. On 16 December, stricter restrictions of social contacts came into force again. Childcare centres, schools, and stores (except for daily needs) were closed once more. These restrictions have been imposed to reduce the 7-day incidence to a moderate number of 50 cases per 100,000 people in the population.

Aim of the study and research questions

As described above, the role of education has only partially been considered in psychological models of behaviour change. Furthermore, previous findings regarding differences by education level in risk perception, perceived media coverage, knowledge and protective behaviour have been heterogeneous. The course of the COVID-19 pandemic and the timing of protection measures might be expected to have an effect on the association between education level and risk perception, knowledge and protective behaviours. However, this aspect has not yet been investigated in detail.





https://doi.org/10.1371/journal.pone.0251694.g001

Against this background, the present study was conducted to explore education-related differences in risk perception, knowledge and protective behaviour regarding COVID-19 among women and men in Germany over the course of the pandemic. We addressed the following research questions in detail:

- 1. Are there differences in risk perception, perceived media coverage, knowledge and protective behaviour in women and men according to education level?
- 2. Have the differences in risk perception, perceived media coverage, knowledge and protective behaviour according to education level changed over the course of the COVID-19 pandemic?
- 3. Does education level impact adherence to protective behaviour in women and men when considering risk perception, perceived media coverage and knowledge?
- 4. Is the impact of risk perception, perceived media coverage and knowledge on protective behaviour in women and men moderated by education level?

Materials and methods

Data

Analyses were conducted using data gathered by the COVID-19 Snapshot Monitoring (COSMO) study [57, 58]. The COSMO study is based on a weekly repeated cross-sectional online survey monitoring knowledge, risk perception, protective behaviour and trust over the course of the COVID-19 pandemic in Germany. COSMO is a joint project of the University of Erfurt, the Robert Koch Institute, the Federal Centre for Health Education, the Leibniz Centre for Psychological Information and Documentation, the Science Media Center, the Bernhard Nocht Institute for Tropical Medicine, and the Yale Institute for Global Health.

The study participants are part of an online access panel provided by Respondi (https://www.respondi.com/). The first survey started on 3 March 2020 and was repeated on a weekly basis. From 26 May 2020 to 27 October 2020 the time interval between waves was extended to 2 weeks, and set back to weekly afterwards. At the end of November 2020, data from 28 waves were available for data analysis.

For each survey wave, a sample of 1,000 participants aged 18–74 years was targeted. In the present analyses, data from waves 1 to 28 were used (N[min] = 925, N[max] = 1032). The total sample size is 27,957 (51% women, 49% men). Until wave 19, the cross-sectional sampling was restricted to one-time participation. This restriction was released from wave 20 onwards. In general, case numbers of repeat respondents remain low (N<9) with the exception of waves 20 to 22, in which approximately 575 of the respondents were sampled from participants who already participated in earlier waves. Repeated participation was controlled for in the multivariate analyses. A detailed description of the sample is presented in Table 1.

The study design aims to achieve a representative distribution of respondents with respect to basic sociodemographic characteristics. The distribution of age and sex (crossed) as well as federal state (uncrossed) corresponds in the sample to the German population from German census data [59, 60].

The questionnaire comprises a series of questions and instruments that were used continuously across all waves. In addition, several questions or instruments were only included for a limited period of time. Further details regarding the study design can be found in the COSMO study protocol [57] as well as on the COSMO homepage (URL: <u>https://projekte.uni-erfurt.de/</u> cosmo2020/cosmo-analysis.html). The questionnaires for each wave are available from <u>https://</u> dfncloud.uni-erfurt.de/s/Cmzfw8fPRAgzEpA.

Table 1. Sample description.

Outcome variables				
	Mean	n	Missing %	
Perceived susceptibility (1–7)	3.86	27,957	0.00	
Perceived probability (1–7)	3.63	27,777	0.64	
Perceived severity (1–7)	4.12	27,957	0.00	
Worries (1-7)	4.76	27,957	0.00	
Fear (1-7)	4.24	27,957	0.00	
Perceived media coverage (1–7)	3.40	27,957	0.00	
Perceived knowledge (1–7)	4.90	27,957	0.00	
	Proportion (%)	n	Missing %	
Factual knowledge (correct in %)	84.27	22,699	0.00	
Hand washing (yes in %) (wave 2–28)	84.70	22,569	1.24	
Distance maintaining (yes in %) (wave 3-28)	87.74	21,628	1.43	
Mask wearing (yes in %) (wave 1-28)	67.04	18,342	2.15	
Predictor variable				
Education level		Total: 27,957	0.00	
Low	44.40	12413		
High	55.60	15544		
Control or moderator variables				
Gender		Total: 27,957	0.00	
Female	50.55	14,133		
Male	49.45	13,824		
Age groups		Total: 27,957	0.00	
18–29	19.10	5,340		
30-45	30.12	8,422		
46-60	28.01	7,831		
>60	22.76	6,364		
Community size		Total: 27,957	0.00	
\leq 5,000 inhabitants	16.27	4,549		
5,001-20,000 inhabitants	21.62	6,044		
20,001-100,000 inhabitants	25.07	7,008		
100,001-500,000 inhabitants	17.77	4,967		
> 500,000 inhabitants	19.28	5,389		
Repeat respondent		Total: 27,957	0.00	
No	93.74	26,206		
Yes	6.26	1,751		

https://doi.org/10.1371/journal.pone.0251694.t001

The study obtained ethical clearance from the University of Erfurt's IRB (#20200302/ 20200501), and all participants provided written informed consent prior to data collection.

The data from the COVID-19 Snapshot Monitoring (COSMO) are stored in the repository PsychArchives (https://doi.org/10.23668/psycharchives.2776) and are made available to scientists upon request. Requests should be submitted to the COSMO consortium by contacting Prof. Dr. Cornelia Betsch, University of Erfurt, Nordhäuser Str. 63, 99089 Erfurt, Germany (cornelia.betsch@unierfurt.de).

Variables

Outcome variables. Regarding risk perception, the answers to questions of interest were recorded using a 7-point scale. In the present study, we used the following items:

- <u>Susceptibility:</u> "How susceptible do you consider yourself to be to infection with the novel coronavirus?" Not susceptible at all (1)–Very susceptible (7).
- <u>Probability:</u> "How do you estimate your probability of being infected with the novel coronavirus?" Extremely unlikely (1)-Extremely likely (7).
- <u>Severity:</u> "How do you estimate the severity of an infection with the novel coronavirus for yourself?" Completely harmless (1)–Extremely dangerous (7).

Regarding the affective dimensions of risk perception, the following variables were included in the analysis:

- Fear: "The novel coronavirus is for me . . . not frightening (1)-frightening (7)".
- <u>Worries:</u> "The novel coronavirus is for me . . . not worrying (1)-worrying (7)".

To measure perceived media coverage, we used a single item, which describes the degree of satisfaction with the extent and way of presenting information on COVID-19:

• <u>Perceived adequacy of media coverage:</u> "The novel coronavirus is for me . . . inflated by the media (1)-not considered enough in the media (7)".

Perceived knowledge was assessed using the following question:

• <u>Perceived knowledge</u>: "How do you rate your level of knowledge about the novel coronavirus?" No knowledge at all (1)–Very much knowledge (7).

<u>Factual knowledge</u> was measured by a binary score composed of the two items on knowledge of COVID-19 treatment options and virus transmission. The score for "correct knowledge" was dichotomized by labelling participants who had answered both knowledge questions correctly as "correct", while participants who had answered one or both questions incorrectly or chose "don't know" were assigned "not correct". For samples surveyed after 9 November 2020, when results from clinical trials of a promising vaccine candidate were announced, answers containing vaccination as treatment option were classified as "correct" answers.

Protective behaviour was measured by three items which comply with the recommended DHM formula in Germany: <u>Hand washing</u>, <u>distance maintaining</u>, and <u>mask wearing</u>. Hand washing (at least 20 seconds) and mask wearing were asked about with the question: "How often have you adhered to the following rules in the last week to prevent the spread of and infection with the novel coronavirus?" In waves 1 to 6, only "yes" and "no" were offered as answer categories in the questionnaire. Maintaining distance (of 1.5 meters minimum to other people in public) was asked about for the first time in wave 4, with the response categories "yes" and "no". From wave 7 onwards, more differentiated response categories were used for the three protective behaviours in the questionnaire. To ensure the inclusion of data from all waves for the present analysis, answers were combined into one dichotomous variable, by aggregating answering categories "never/rarely/sometimes" to "no" and "frequently/always" to "yes".

Detailed information on the validity of the used items can be found in the "Survey tool and guidance" edited by the WHO Regional Office for Europe [61]. The psychological constructs of the cognitive dimensions of risk perception are validated items adapted from Brewer et al.

[62], while the validated items for affective dimensions and perceived media coverage were adapted from Bradley and Lang [63]. The items measuring protective behaviours were adapted from Steel Fisher et al. [64]. Regarding knowledge, no validated psychological items were used. The data used were based on a questionnaire in German language. The literal translation of the items into English by the authors slightly differs from the question wording of the validated scales in English.

Predictor variable. Regarding education level, only school-completion qualifications were surveyed, but not vocational qualifications. Beginning with wave 1, education level was recorded with the answer categories "up to 9 years of school education", "at least 10 years (without university entrance qualification)", and "at least 10 years (with university entrance qualification)". For the present analysis, the school-leaving qualifications that do not qualify for university attendance ("Abitur" in German) were combined into the group "low education". "High education" was defined by a qualification for university entrance.

Time variable. For the second research question we used the calendar week to track changes over time, which also allowed us to explore the impact of events like implementation of containment measures and certain prominent contagion events (outbreaks). Calendar week was used as a categorical as well as a metric variable. The use of calendar week also accounts for the changing survey rhythm from weekly to bi-weekly and back.

Control variables. To prevent confounding of cohort, repeat respondent, urban-rural, regional effects and time effects, all analyses were adjusted for age group ("18–29 years", "30–45 years", "46–60 years", "61–74 years"), repeat respondent ("yes", "no"), (official) federal state, community size (" \leq 5,000 inhabitants", "5,001–20,000 inhabitants", "20,001–100,000 inhabitants", "100,001–500,000 inhabitants", ">500,000 inhabitants"), and calendar week (categorical variable). Gender ("female", "male") was included either as a stratification variable or as a control variable.

For the sensitivity analysis, household income was used, which was included in the questionnaire from wave 11 on, with grouped answer categories.

Data analysis

In the first step (research question 1), we explored gender-specific educational differences for multiple indicators of risk perception and related outcomes. Differences in risk perception, perceived media coverage, knowledge and protective behaviour by education level were analysed using linear or logistic regressions (depending on the scale level of each variable) stratified by gender and adjusted for age group, repeat respondent, community size, federal state, and categorical calendar week. Because the data do not represent random samples from the German population, unadjusted means and frequencies are not informative for population inferences. However, differences between education levels within the COSMO sample provide a valid basis for evaluating educational differences in risk perception in Germany. We chose to display average adjusted predictions-predicted values for linear regressions and predicted probabilities in percent for logistic regressions [65]. They provide easily interpretable results on the scale of the outcome variables and they enable the exploration of differences between educational groups without assuming all other independent variables to be constant. Adjusted predictions for each case were calculated by inserting each case's observed values on the independent variables into the estimated regression equation. The means of the predicted values and the average predicted probabilities were presented by each educational level alongside their respective differences and the p-value of the Wald test of the difference (Table 2).

In the second step (research question 2), educational differences in risk perception, perceived media coverage, knowledge, and protective behaviour were explored over time. We

		Women (n = 14,133)			Men			Total (n = 27,957)					
					(n = 13,824)								
		Education level		Difference	P-value of difference	Education level		Difference	P-value of difference	Education level		Difference	P-value of difference
		Low	High			Low	High			Low	High		
Predicted means ¹	Susceptibility	3.91	3.86	-0.05	0.082	3.86	3.83	-0.03	0.319	3.88	3.85	-0.04	0.043
	Probability	3.56	3.71	0.14	< 0.001	3.58	3.63	0.06	0.026	3.57	3.67	0.10	< 0.001
	Severity	4.21	4.08	-0.13	< 0.001	4.14	4.07	-0.07	0.009	4.17	4.08	-0.10	< 0.001
	Worries	4.88	4.91	0.04	0.242	4.57	4.65	0.09	0.004	4.72	4.78	0.06	0.003
	Fear	4.43	4.39	-0.03	0.291	4.09	4.07	-0.02	0.426	4.26	4.23	-0.03	0.176
	Perceived media coverage	3.46	3.36	-0.10	< 0.001	3.39	3.40	0.01	0.777	3.43	3.37	-0.06	0.002
	Perceived knowledge	4.78	4.99	0.21	< 0.001	4.76	5.02	0.26	< 0.001	4.77	5.00	0.23	< 0.001
Predicted probability (%) ²	Factual knowledge	85.2	89.3	4.0	< 0.001	81.6	86.3	4.7	< 0.001	83.4	87.9	4.50	< 0.001
	Hand washing	87.8	89.1	1.2	0.035	80.7	80.6	-0.1	0.901	84.4	84.9	0.5	0.254
	Distance maintaining	90.3	90.8	0.6	0.308	83.1	85.8	2.7	< 0.001	86.7	88.3	1.6	< 0.001
	Mask wearing	70.4	69.4	-1.0	0.084	63.6	64.6	1.0	0.139	67.0	67.0	0.0	0.956

Table 2. Risk perception, perceived media coverage, knowledge and protective behaviour in women and men with different education levels.

Adjusted predictions and differences (contrasts) from linear¹ or logistic² regressions by education level (main effect), adjusted for age group, repeat respondent, community size, federal state, and calendar week.

https://doi.org/10.1371/journal.pone.0251694.t002

have described general trends in risk perception, knowledge and protective behaviour over the course of the pandemic and their differences by educational level. In addition, we explored whether educational differences found in the first step are stable or fluctuate over the course of the pandemic, enabling us to assess the robustness of overall differences. For this purpose, interaction terms for education level and categorical calendar week were added to the multivariate regression models and adjusted predictions were calculated for each calendar week. For descriptive purposes, we reran the same models with metric calendar week as a polynomial up to the 6th degree. Because the 6th degree polynomial function allows for up to five local extrema, it enabled us to estimate a curve that eventually corresponded to the trend in official numbers of SARS-CoV-2 infections over time, which is characterized by two major peaks and one local outbreak in the between-period. Adjusted predictions for each calendar week stratified by education from both model families were calculated and graphically displayed. The time axis displaying calendar weeks was labelled with the dates of the Tuesdays, when most of the field work was conducted in COSMO. In this step, we did not stratify the analysis by gender, but included gender as a further control variable to adjust for gender-specific intercepts.

In the third step (research question 3), for each protective behaviour (hand washing, distance maintaining, and mask wearing) logistic regressions models were estimated with education level as the main predictor, as well as all variables regarding risk perception, perceived media coverage and knowledge as further predictors (adjusted for age group, repeat respondent, community size, federal state, and calendar week).

Finally, logistic regressions for each protective behaviour (hand washing, distance maintaining, and mask wearing) were conducted including interaction terms of all risk perception variables and knowledge with education level separately. For the significant interactions between risk perception, media coverage or knowledge with education level (research question 4), we present margin plots to show the moderation effects. All models were calculated separately for women and men.

As sensitivity analyses, we added household income as a further control variable to the models for step 1 and 3 for those waves in which income data were available (from wave 11). This did not change the results reported below.

Conventional levels of significance were applied (*p < 0.05; **p < 0.01; *** p < 0.001). All analyses were performed using the Stata/SE15 statistical package (StataCorp, College Station, TX, USA).

Results

Differences by education level

<u>Table 2</u> shows the adjusted means and frequencies for each outcome variable for the low- and high-education groups (main effects), in total and stratified by gender (research question 1).

In the total sample we found differences between individuals with low- and high-education for all three cognitive dimensions of risk perception (susceptibility, severity and probability). Low-education respondents considered themselves to be slightly more susceptible compared with high-education respondents. However, the difference in susceptibility was relatively small, and was not significant in separate gender groups. Furthermore, low-education respondents assessed SARS-CoV-2 infection as more severe. Regarding respondents' own probability of being infected with the SARS-CoV-2 virus, the opposite association was found. Differences by education level according to severity and probability were evident in both women and men.

Concerning affective dimensions of risk perception (worries and fear), for fear, no differences by education level were observed. In terms of worries, men in the high-education group reported worries more often compared with men in the low-education group. In women, no differences by education level were found.

Media coverage of the pandemic was evaluated as insufficient more often by women in the low-education group compared with those in the high-education group, whereas, in men, no differences by education level were evident.

Regarding perceived as well as factual knowledge about COVID-19, women and men with a high level of education scored substantially higher.

In terms of protective behaviour, some differences by gender were observed. In women, hand washing was more often applied by individuals in the high-education group, whereas in men, no differences by education level were found. In contrast, for maintaining distance, higher compliance was evident for men in the high-education group compared with those in the low-education group. No significant education-related differences were found in women. In mask wearing, there were no differences by education level.

Time-based trends of differences by education level

To answer <u>research question 2</u>, we explored differences in risk perception, knowledge and protective behaviour by education level over time. The adjusted predictions are shown in graphical form in Figs 2–6.

The depicted growth curves for the different dimensions of risk perception principally corresponded to the time-based trends of new infections in Germany (cf. Fig 1).

For susceptibility (Fig 2A), we found small differences by education level at the beginning of the pandemic, with the low-education group considering themselves to be more susceptible to infection than the high-education group. As the pandemic progressed, education level groups converged. The trends for severity (Fig 2C) were similar to susceptibility with a more pronounced difference in the first phase. In contrast to the assessment of

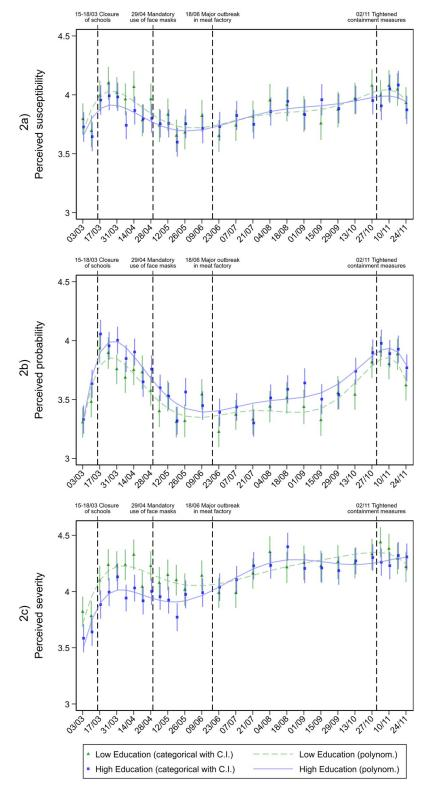
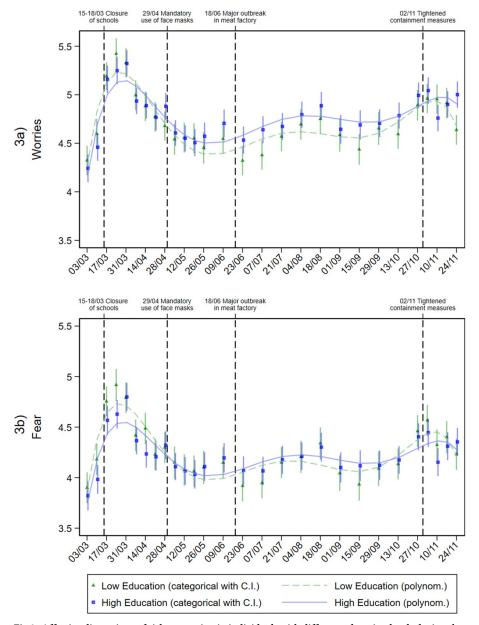
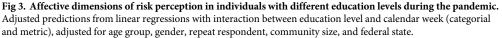


Fig 2. Cognitive dimensions of risk perception in individuals with different education levels during the pandemic. Adjusted predictions from linear regressions with interaction between education level and calendar week (categorial and metric), adjusted for age group, gender, repeat respondent, community size, and federal state.





severity and one's own susceptibility, the high-education group reported a higher probability of a personal infection with COVID-19. This slight difference between people with high and low education levels was consistently observed over the course of the pandemic (Fig 2B).

According to the affective dimensions of risk perception (worries and fear), only small differences by education level were observed. Nevertheless, in terms of worries (Fig 3A), a noticeable difference by education level was found for the low incidence phase from June to mid-September 2020 –unlike the cognitive dimensions of risk perception. In these months, individuals with higher levels of education consistently reported higher levels of worries. In terms of

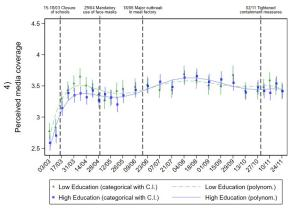


Fig 4. Perceived adequacy of media coverage in individuals with different education levels during the pandemic. Adjusted predictions from linear regressions with interaction between education level and calendar week (categorial and metric), adjusted for age group, gender, repeat respondent, community size, and federal state.

fear (Fig <u>3B</u>), a trend similar to the other dimensions of risk perception was observed, but no significant differences by education level were evident.

In terms of perceived media coverage (Fig 4), an increase in agreement with the statement that the SARS-CoV-2 virus is not considered enough in the media was observed during March. Until mid-April, this perception was more pronounced among low-education individuals. Since June, assessment of media coverage remained relatively constant. From this date on, no substantial differences in assessment between high- and low-education individuals were detected.

For both perceived and factual knowledge, throughout the entire course of the pandemic, women and men in the high-education group showed a higher level of knowledge compared with those in the low-education group. The average perceived knowledge level (Fig 5A) increased at the beginning of the pandemic and remained at roughly the same level from April onwards. Factual knowledge (Fig 5B) also exhibited a significant increase at the beginning of the pandemic. However, from May onwards, a significant drop in factual knowledge was observed. Since the end of October, factual knowledge increased again, particularly in the low-education group.

Fig 6 shows the trend for practicing protective behaviours over the course of the pandemic. Regarding hand washing (Fig 6A), no considerable differences by education level were observed over time. Notably, adherence rates were highest at the beginning of the pandemic, then decreased. Maintaining distance (Fig 6B) was practiced by more than 90% of the respondents in March and April almost regardless of their education level. After the first pandemic peak, compliance somewhat eased. The decline in compliance was slightly more pronounced among the low-education group, but differences levelled from August on. Regarding mask wearing (Fig 6C), a steep increase was observed over time. Readiness to wear a mask started to increase during the first lockdown period in March and April, to approximately 30%. The introduction of mandatory mask wearing at the end of April induced a widespread application of the protective behaviour to approximately 80%. From this date onwards, the proportion remained close to this level. No differences by education level were evident.

Full adjusted effect of education level on protective behaviour

Table 3 presents the full models for all three recommended behaviours stratified by gender (main effects). Risk perception, perceived media coverage and knowledge together

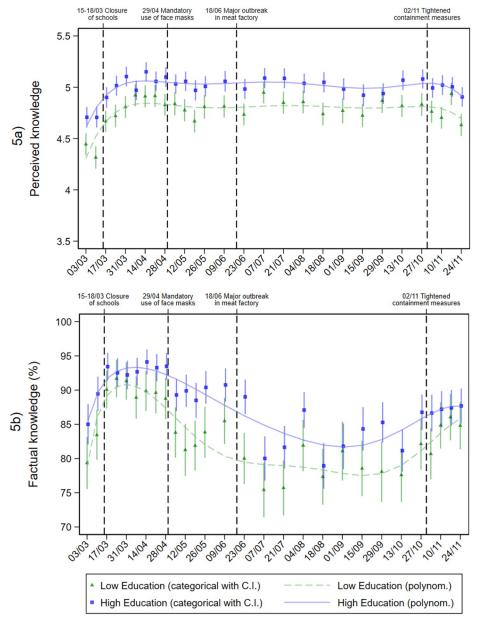


Fig 5. Perceived and factual knowledge in individuals with different education levels during the pandemic. Adjusted predictions from linear regression (perceived knowledge) and logistic regression (factual knowledge) with interaction between education level and calendar week (categorial and metric), adjusted for age group, gender, repeat respondent, community size, and federal state.

with education level were used as predictors for the protective behaviour (<u>research ques-</u> <u>tion 3</u>). In these final models, a high level of education was associated with lower compliance with wearing a mask among women and lower compliance with hand washing among men. Education level had no impact on maintaining distance if risk perception, perceived media coverage and knowledge were also considered, whereas, in the bivariate model, education-related differences in maintaining distance were observed among men (Table 2).

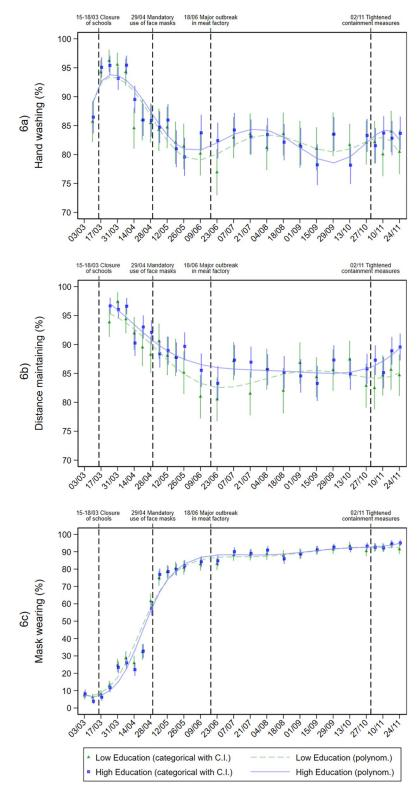


Fig 6. Protective behaviours in individuals with different education levels during the pandemic. Adjusted predictions from logistic regressions with interaction between education level and calendar week (categorial and metric), adjusted for age group, gender, repeat respondent, community size, and federal state.

https://doi.org/10.1371/journal.pone.0251694.g006

		Women		Men			
	Hand washing	Distance maintaining	Mask wearing	Hand washing	Distance maintaining	Mask wearing	
Education level							
Low	ref.	ref.	ref.	ref.	ref.	ref.	
High	1.04	0.96	0.87*	0.90*	1.11	1.00	
Perceived susceptibility	0.97	0.97	1.01	0.99	0.98	0.99	
Perceived probability	1.03	0.95	1.05	1.01	0.97	1.03	
Perceived severity	1.17***	1.13***	1.15***	1.14***	1.19***	1.20***	
Worries	1.14***	1.26***	1.24***	1.14***	1.29***	1.23***	
Fear	1.05*	1.04	1.07*	1.03	0.96	0.98	
Perceived media coverage	1.00	1.14***	1.13***	1.04*	1.11***	1.16***	
Perceived knowledge	1.18***	1.13***	1.07**	1.22***	1.18***	1.10***	
Factual knowledge							
Not correct	ref.	ref.	ref.	ref.	ref.	ref.	
Correct	2.05***	2.47***	1.83***	2.09***	2.44***	1.89***	
Ν	13,430	12,395	13,775	13,037	12,077	13,425	
pseudo R ²	0.10	0.15	0.51	0.11	0.16	0.38	

Table 3. Protective behaviours in women and men	Association with education level, risk	perception and knowledge.
---	--	---------------------------

Odds ratios (unstandardized exponentiated coefficients) from logistic regressions, adjusted for age group, repeat respondent, community size, and federal state, calendar week, repeated participant

* p < 0.05,

** p < 0.01,

https://doi.org/10.1371/journal.pone.0251694.t003

The moderating effect of education level

Regarding <u>research question 4</u>, we finally analysed whether the associations between risk perception, perceived media coverage or knowledge and protective behaviour were moderated by education level. Although the models for maintaining distance without interaction effects showed no significant education-related differences, we found interaction effects between education level and severity. The less severe COVID-19 was perceived to be, the greater the differences in maintaining distance by education level were (Fig 7A and 7B). Specifically, we found that, among respondents who rated the SARS-CoV-2 virus to be harmless, men in the high-education group and-to a lesser extent-women in the high-education group maintained distance more often than those in the low-education group. In contrast, no differences by education level were observed in the group who assessed the disease as severe.

In men, the results revealed interaction effects between factual knowledge and education level with regard to all three protective behaviours (Fig 8A–8C). Thus, in men in the low-education group, differences in compliance by factual knowledge were significantly greater than those in the high-education group. The effect was most pronounced in maintaining distance. No significant moderation effect was found in women.

Discussion

The current analysis focused on differences in risk perception, perceived media coverage, knowledge and protective behaviour regarding COVID-19 by education level during the pandemic in Germany in 2020. After a brief summary of the main findings, the results of the analysis regarding the different outcomes are discussed separately, outcome by outcome.

^{***} p < 0.001.

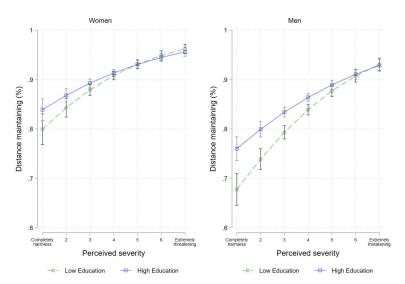


Fig 7. Distance maintaining by severity and education levels among women and men. Logistic regressions with interaction of severity and education level, adjusted for age group, repeat respondent, community size, and federal state, calendar week.

Summary of findings

Analysis of differences according to education level (research question 1) revealed, that differences in knowledge were the most pronounced. The differences in risk perception, perceived media coverage, and protective behaviour were much lower, and highly heterogeneous. Thus, a lower level of education was associated with higher perceived severity, but a lower perceived probability of being infected. Regarding protective behaviour, we observed a positive association between a higher level of education and higher adherence rates for hand hygiene among women, and a positive association between a higher level of education and maintaining distance among men.

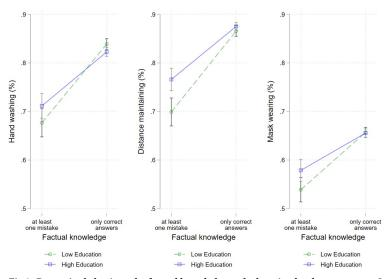


Fig 8. Protective behaviours by factual knowledge and education levels among men. Logistic regressions with interaction of factual knowledge and education level, adjusted for age group, repeat respondent, community size, and federal state, calendar week.

https://doi.org/10.1371/journal.pone.0251694.g008

Our exploratory description of differences according to education level over the course of the COVID-19 pandemic (research question 2) revealed that differences in knowledge by education level were almost constant over time. In contrast, risk perception and protective behaviour varied markedly over the course of the pandemic, although the differences by education level were relatively small.

In the third step (research question 3) we analysed whether education level impacted adherence to protective behaviour when considering risk perception, perceived media coverage and knowledge. In the full adjusted models, we found only small effects of education level. Among those with a low level of education, the likelihood of wearing a mask was significantly higher in women, and the likelihood of hand washing was significantly higher in men.

Considering the moderating effects of education level on the association between risk perception, perceived media coverage or knowledge and protective behaviour (research question 4), we found among those who rated the SARS-CoV-2 virus to be harmless, that the high-education group maintained distance more often than the low-education group. For those who assessed the disease as severe, no differences by educational level were found. Moreover, in men, the association between factual knowledge and all three protective behaviours were also moderated by education. Thus, in the low-education group, differences in compliance by factual knowledge were significantly greater than those in the high-education group.

Embedding the findings in the research context

We found the strongest associations of any of our considered outcomes with education level for the two indicators of personal knowledge of COVID-19 -perceived and factual, thus confirming previous research [13, 14, 37, 40-42]. Women and men with higher levels of education exhibited higher perceived as well as factual knowledge about the virus, infection and treatment. Moreover, trend analysis revealed that differences in knowledge by education level were stable over the course of the pandemic. We consider that this temporal stability also indicates a high level of reliability of the results. Salimi et al. [37] proposed that education-related differences in knowledge may be related to their finding that individuals with lower levels of education relied more on social media and less on public health resources to gain COVID-19-related information (see also [66]). The fact that misinformation about COVID-19 is widespread in social media [67, 68] could be relevant to this finding. Furthermore, a study regarding COVID-19-related health literacy in Germany revealed associations between education level and items regarding difficulties accessing information about coronavirus and protective behaviour on the internet, as well as understanding information provided by health professionals, authorities, and family members [69]. These difficulties in accessing and understanding information about COVID-19 among women and men with low levels of education are considered to be an important cause of a lower level of knowledge.

Regarding <u>risk perception</u>, heterogeneous patterns of associations with education level were seen: while perceived probability and severity varied according to education level among women and men, no differences by education level were found for susceptibility and fear in either women or men. In terms of worries, differences were observed only in men. The main results are in accord with findings from other studies: for perceived severity, we found an association between low levels of education and higher levels of severity, as reported by Costa et al. [47]. Moreover, our finding of an association between low education level and low perceived probability is in accord with the findings of Salimi et al. [37] and Ciancio et al. [48]. However, Salimi et al. [37] also observed an association between high education level and high susceptibility, which we did not observe in the current study. Several other studies reported no differences by education level in risk perception [43–45]. Furthermore, our trend analysis revealed

that the association between different indicators of risk perception and education level varied over the course of the pandemic, supporting the assumption that differences according to education level are not stable over time, but depend on other factors, such as the infection rate, the type of risk communication and the measures imposed.

Assessment of the adequacy of <u>media coverage</u> showed a difference by education level only among women. Women with low levels of education more often assessed the media coverage as insufficient compared with those with a higher level of education. In another study in Germany, Okan et al. [69] found that 9 out of 10 adults felt well or very well informed about COVID-19, and that this did not vary with education level, gender, or age. However, in their study, women more often reported feeling confused by the variety of information on COVID-19 than men, while no differences by education level were observed. Furthermore, the authors observed differences by education level depending on the type of media. Specifically, individuals with a low level of education more often reported that it is difficult to find information on the internet, but not in newspapers, magazines or on TV. No differences by gender were observed [69]. Further research is required to elucidate the relationships between assessment of perceived media coverage about COVID-19, education level, and risk perception in terms of protective behaviour.

Regarding <u>compliance with recommended practices</u> to combat the COVID-19 pandemic, a clear picture was not provided by the current results. Rather, the results varied with the type of behaviour, as well as between genders. In the bivariate analysis, highly educated women more often adhered to hand washing, and highly educated men more often adhered to maintaining distance compared with women and men with low levels of education, respectively. For mask wearing, however, no difference by education level was evident. These results are in accord with findings reported by Lüdecke and von dem Knesebeck [53], who also found educational differences in Germany with regard to hand washing and distance maintaining, but not mask wearing. However, they only included the initial phase of the pandemic and did not differentiate according to gender. In this context, it is also important to note that Ciancio et al. [48] found education-related differences in social distancing only among older people, but not in younger people. If this was also the case in Germany, differences according to education level may have been underestimated in the present analysis, in which people above the age of 75 were excluded.

However, when risk perception and media coverage were considered as well as knowledge in the multivariate models, women with low levels of education were found to be more likely to adhere to mask wearing, and men with low levels of education were found to be more likely to adhere to hand washing than highly educated women and men, respectively. We presume that this finding was likely due to education-related differences in knowledge and risk perception; the results of the moderation analyses revealed that-particularly in men-the impact of education level on protective behaviour varied with factual knowledge. Thus, with adequate factual knowledge, no educational differences in any protective behaviours were evident among men. However, when factual knowledge was erroneous, differences in education level were observed. This finding indicates that, in a situation where the low-education group had the same level of knowledge and risk perception as the high-education group, they would be likely to adhere to safety measures as often as the high-education group. Regarding severity, we found a similar result; when the disease was assessed as severe, there was no difference in education level, but when the disease was assessed as harmless, individuals in the low-educated group were less likely to maintain distance than the high-educated. Kim and Kim [70] reported a similar result in Korea, finding no effect of education level on protective behaviour when perceived severity was high. However, when perceived severity was low, a higher level of education was associated with more protective behaviour and a lower level of education was

associated with less protective behaviour. The results could be interpreted by assuming that factual knowledge as well as risk communication about disease severity appeared to increase the chances of successfully implementing protective measures.

The current finding of only minor differences in protective behaviour according to education level might also be explained by the fact that contact restrictions and the wearing of a mask were officially ordered, and financial penalties were imposed for non-compliance.

Overall, the impact of education on risk perception, perceived media coverage, knowledge and protective behaviour was relatively small (e.g., a maximum of 0.26 units on a scale of 1–7 for risk perception). Education is only one social determinant alongside others, and we assume that many unobserved factors like household type (living alone or together with a partner and/ or children) as well as income situation (which, for instance, can have an impact on owning a car or having to rely on public transport) and employment situation (e.g., the opportunity to work from home) may have further impact on risk perception, media perception, knowledge, and compliance with recommended protective practices [38, 42, 53]. Furthermore, gender and age also played an important role [23, 48, 52, 53, 71].

Our trend analysis revealed that both risk perception and protective behaviour were subject to substantial changes over time. We assume that the development of infection rates and the respective media coverage, as well as policy and communication regarding protective measures over time, played an important role. However, the trend analysis presented here remains merely descriptive. Further studies should analyse changes over the course of the pandemic in more detail. For example, more comprehensive time series analyses could produce valuable findings, as the long-lasting load caused by the pandemic requires the population to exhibit behavioural and mental adaptation to the situation. Analysing these adaptation processes and the role of education and health literacy within these may provide important insights. However, panel data would be a necessary requirement in order to observe intraindividual changes in cognitive and affective risk perception and their consequences on protective behaviour. To the best of our knowledge, no such data are available for Germany.

Strengths and limitations

The main limitation of the present analysis is that the respondents' education level only considered school leaving certificates, and not vocational qualifications. Because of this limited measure, we speculate that educational differences may have been considerably underestimated in the current study. If more fine-grained and precise data on educational certificates (particularly for higher level education such as university degrees) were available, greater educational differences would be likely to have appeared. This caveat, in turn, justifies the reporting and discussion of significant differences, even though some of them were relatively small. Additionally, the robustness of several educational differences was confirmed by their consistency over the course of the pandemic.

School leaving certificates are highly correlated with age, because younger birth cohorts tend to have more opportunities to obtain certificates that enable access to university, and thus have higher education levels. Therefore, only age-adjusted results were reported in the current study.

Another restriction is that people aged 75 and over, who belong to the main risk group, were not included in the current study. Because of the specific survey mode (online panel), and because respondents with lower levels of education are not part of the stratified sampling procedure in COSMO, inference of the results to the wider German population is limited. However, because age and sex (crossed) as well as federal state (uncrossed) were distributed according to the German population aged 18 to 75, differences between education levels within

the COSMO sample provide a valid basis for evaluating educational differences in risk perception in Germany. Unfortunately, it was not possible to control for income, migration background or household type over the whole timespan, as these variables were not collected in all waves of the study.

When interpreting the total effects, it should also be acknowledged that, from June to the end of October (when infection rates were low) data were only collected biweekly. Therefore, the data included in the analyses over-represents periods with high incidence rates.

Despite the limitations mentioned above, the current study has some strengths. First, the study depicted the entire course of the pandemic in Germany to date, and, due to the ongoing survey, enables detailed descriptions of trends, starting at the very beginning of the pandemic. Moreover, the comparatively large sample size of the study allows for differentiated analyses.

Conclusions

Risk perception and knowledge are key factors in the containment of the COVID-19 pandemic, impacting the adoption of protective behaviour [45, 52]. The current results indicate that education level should be considered in the development of risk communication strategies. A special focus should be given to increasing knowledge in groups with lower education levels using target group-specific communication strategies [72] including social media due to the COVID-19 "infodemic" [73] as well as the interaction of affect and knowledge [74].

Regarding our result that differences by education level were most pronounced in knowledge, the communication of protective behaviour should consider the heterogeneity of individuals' ability to understand and evaluate pandemic-related information. Achieving a better understanding of these kinds of health information suggests that the promotion of health literacy appears to be a promising approach [75, 76]. Knowledge is one part of the cognitive dimensions of health literacy [77]. COVID-19-related knowledge not only helps people understand which protective behaviour should be applied, but can also influence the motivation to comply [75]. However, promoting health literacy should not be restricted to providing factual knowledge, but should also help people assess the validity of information and understand that information can change based on new scientific findings [76, 78, 79]. At the same time, authorities should address uncertainties in knowledge transparently [80] to disprove irrational fears, misinformation and rumours [72, 81], as well as addressing emotional concerns and worries [81]. To achieve these targets of risk communication in the COVID-19 pandemic by considering educational levels, public authorities should involve stakeholders of target groups with different educational levels in developing appropriate risk communication strategies.

Acknowledgments

The authors would like to acknowledge the COSMO study group under the direction of Prof. Dr. Betsch from the University Erfurt for providing the data. Germany's COVID-19 Snapshot Monitoring (COSMO) is a joint project of the University of Erfurt (Cornelia Betsch [PI], Lars Korn, Philipp Sprengholz, Philipp Schmid, Lisa Felgendreff, Sarah Eitze), the Robert Koch Institute (RKI; Lothar H. Wieler, Patrick Schmich), the Federal Centre for Health Education (BZgA; Heidrun Thaiss, Freia De Bock), the Leibniz Centre for Psychological Information and Documentation (ZPID; Michael Bosnjak), the Science Media Center (SMC; Volker Stollorz), the Bernhard Nocht Institute for Tropical Medicine (BNITM; Michael Ramharter), and the Yale Institute for Global Health (Saad Omer). Special thanks go to Khamai Simpson for their assistance with the literature search. We thank Benjamin Knight, MSc., from Edanz Group (https://en-author-services.edanz.com/ac) for editing a draft of this manuscript.

Author Contributions

Conceptualization: Petra Rattay, Niels Michalski, Olga Maria Domanska, Susanne Jordan.

Formal analysis: Petra Rattay, Niels Michalski, Anna Kaltwasser.

Methodology: Petra Rattay, Niels Michalski.

- Visualization: Petra Rattay, Niels Michalski, Anna Kaltwasser.
- Writing original draft: Petra Rattay, Niels Michalski, Olga Maria Domanska, Susanne Jordan.
- Writing review & editing: Petra Rattay, Niels Michalski, Olga Maria Domanska, Anna Kaltwasser, Freia De Bock, Lothar H. Wieler, Susanne Jordan.

References

- Clark A, Jit M, Warren-Gash C, Guthrie B, Wang HHX, Mercer SW, et al. Global, regional, and national estimates of the population at increased risk of severe COVID-19 due to underlying health conditions in 2020: A modelling study. Lancet Glob Health. 2020; 8(8):e1003–e17. https://doi.org/10.1016/S2214-109X(20)30264-3 PMID: 32553130
- 2. Federal Ministry of Health (Germany). Coronavirus SARS-CoV-2: Chronik der bisherigen Maßnahmen [Coronavirus SARS-CoV-2: Chronicle of previous measures] 2020 [cited 2020 October 7]. Available from: https://www.bundesgesundheitsministerium.de/coronavirus/chronik-coronavirus.html
- European Centre for Disease Prevention and Control (ECDC). Guidelines for non-pharmaceutical interventions to reduce the impact of COVID-19 in the EU/EEA and the UK. 24 September 2020. Stockholm: ECDC; 2020 [cited 2020 October 7]. Available from: https://www.ecdc.europa.eu/sites/default/files/ documents/covid-19-guidelines-non-pharmaceutical-interventions-september-2020.pdf
- 4. Federal Ministry of Health (Germany). Organising everyday life 2020 [cited 2020 October 7]. Available from: https://www.zusammengegencorona.de/en/inform/organising-everyday-life/
- Betsch C, Schmid P. Angst essen Impfbereitschaft auf? Der Einfluss kognitiver und affektiver Faktoren auf die Risikowahrnehmung im Ausbruchsgeschehen [Does fear affect the willingness to be vaccinated? The influence of cognitive and affective aspects of risk perception during outbreaks]. Bundesgesundheitsbla. 2013; 56(1):124–30.
- 6. Betsch C. Zur Rolle der Risikowahrnehmung und Risikokommunikation bei Präventionsentscheidungen am Beispiel der Impfentscheidung [On the role of risk perception and risk communication in prevention decisions using the example of the vaccination decision]. Habilitation thesis. Erfurt: University Erfurt; 2012.
- Leppin A, Aro AR. Risk perceptions related to SARS and Avian Influenza: Theoretical foundations of current empirical research. Int J Behav Med. 2009; 16(1):7–29. <u>https://doi.org/10.1007/s12529-008-9002-8 PMID: 19214752</u>
- Ahmad M, Iram K, Jabeen G. Perception-based influence factors of intention to adopt COVID-19 epidemic prevention in China. Environ Res. 2020; 190:109995. <u>https://doi.org/10.1016/j.envres.2020</u>. 109995 PMID: 32739626
- Bashirian S, Jenabi E, Khazaei S, Barati M, Karimi-Shahanjarini A, Zareian S, et al. Factors associated with preventive behaviours of COVID-19 among hospital staff in Iran in 2020: An application of the Protection Motivation Theory. J Hosp Infect. 2020; 105(3):430–3. <u>https://doi.org/10.1016/j.jhin.2020.04</u>. 035 PMID: 32360337
- Rosenstock IM. Why people use health services. Milbank Mem Fund Q. 1966; 44(3):Suppl:94–127. PMID: 5967464
- 11. Rogers RW. A protection motivation theory of fear appeals and attitude change. J Psychol. 1975 (91):93–114.
- West R, Michie S, Rubin GJ, Amlot R. Applying principles of behaviour change to reduce SARS-CoV-2 transmission. Nat Hum Behav. 2020; 4(5):451–9. https://doi.org/10.1038/s41562-020-0887-9 PMID: 32377018
- Al-Hanawi MK, Angawi K, Alshareef N, Qattan AMN, Helmy HZ, Abudawood Y, et al. Knowledge, attitude and practice toward COVID-19 among the public in the Kingdom of Saudi Arabia: A cross-sectional study. Front Public Health. 2020; 8:217. https://doi.org/10.3389/fpubh.2020.00217 PMID: 32574300
- Hager E, Odetokun IA, Bolarinwa O, Zainab A, Okechukwu O, Al-Mustapha AI. Knowledge, attitude, and perceptions towards the 2019 Coronavirus pandemic: A bi-national survey in Africa. PloS one. 2020; 15(7):e0236918. https://doi.org/10.1371/journal.pone.0236918 PMID: 32726340

- Ning L, Niu J, Bi X, Yang C, Liu Z, Wu Q, et al. The impacts of knowledge, risk perception, emotion and information on citizens' protective behaviors during the outbreak of COVID-19: a cross-sectional study in China. BMC Public Health. 2020; 20(1):1751. https://doi.org/10.1186/s12889-020-09892-y PMID: 33225934
- Zhong BL, Luo W, Li HM, Zhang QQ, Liu XG, Li WT, et al. Knowledge, attitudes, and practices towards COVID-19 among Chinese residents during the rapid rise period of the COVID-19 outbreak: a quick online cross-sectional survey. Int J Biol Sci. 2020; 16(10):1745–52. https://doi.org/10.7150/ijbs.45221 PMID: 32226294
- Reintjes R, Das E, Klemm C, Richardus JH, Kessler V, Ahmad A. "Pandemic Public Health Paradox": Time Series Analysis of the 2009/10 Influenza A / H1N1 Epidemiology, Media Attention, Risk Perception and Public Reactions in 5 European Countries. PloS one. 2016; 11(3):e0151258. https://doi.org/10. 1371/journal.pone.0151258 PMID: 26982071
- Oh S-H, Lee SY, Han C. The effects of social media use on preventive behaviors during infectious disease outbreaks: The mediating role of self-relevant emotions and public risk perception. Health Communication. 2020:1–10. https://doi.org/10.1080/10410236.2020.1724639 PMID: 32064932
- Paek H-J, Hove T. Risk Perceptions and Risk Characteristics. Oxford: Oxford University Press; 2017. https://doi.org/10.1093/acrefore/9780190228613.013.283
- Faasse K, Newby J. Public Perceptions of COVID-19 in Australia: Perceived Risk, Knowledge, Health-Protective Behaviors, and Vaccine Intentions. Frontiers Psychol. 2020; 11:551004-. https://doi.org/10. 3389/fpsyg.2020.551004 PMID: 33117223
- Wachtler B, Michalski N, Nowossadeck E, Diercke M, Wahrendorf M, Santos-Hövener C, et al. Socioeconomic inequalities and COVID-19 – A review of the current international literature. Journal of Health Monitoring. 2020; 5(S7).
- Jordan S, von der Lippe E. Teilnahme an verhaltenspräventiven Maßnahmen. Ergebnisse der Studie zur Gesundheit Erwachsener in Deutschland (DEGS1) [Participation in health behaviour change programmes: results of the German Health Interview and Examination Survey for Adults (DEGS1)]. Bundesgesundheitsbla. 2013; 56(5–6):878–84.
- Bruine de Bruin W, Bennett D. Relationships between initial COVID-19 risk perceptions and protective health behaviors: A national survey. Am J Prev Med. 2020; 59(2):157–67. <u>https://doi.org/10.1016/j.amepre.2020.05.001</u> PMID: 32576418
- Geldsetzer P. Use of rapid online surveys to assess people's perceptions during infectious disease outbreaks: A cross-sectional survey on COVID-19. J Med Internet Res. 2020; 22(4):e18790. <u>https://doi.org/10.2196/18790 PMID: 32240094</u>
- Jose R, Narendran M, Bindu A, Beevi N, L M, Benny PV. Public perception and preparedness for the pandemic COVID 19: A Health Belief Model approach. Clin Epidemiol Glob Health. 2020. <u>https://doi.org/10.1016/j.cegh.2020.06.009</u> PMID: 33521389
- McFadden SM, Malik AA, Aguolu OG, Willebrand KS, Omer SB. Perceptions of the adult US population regarding the novel coronavirus outbreak. PloS one. 2020; 15(4):e0231808. <u>https://doi.org/10.1371/journal.pone.0231808</u> PMID: 32302370
- Niepel C, Kranz D, Borgonovi F, Emslander V, Greiff S. The coronavirus (COVID-19) fatality risk perception of US adult residents in March and April 2020. Br J Health Psychol.n/a(n/a). <u>https://doi.org/10. 1111/bjhp.12438 PMID: 32519364</u>
- Wong CML, Jensen O. The paradox of trust: Perceived risk and public compliance during the COVID-19 pandemic in Singapore. J Risk Res. 2020:1–10.
- Roy D, Tripathy S, Kar SK, Sharma N, Verma SK, Kaushal V. Study of knowledge, attitude, anxiety & perceived mental healthcare need in Indian population during COVID-19 pandemic. Asian J Psychiatr. 2020; 51:102083-. https://doi.org/10.1016/j.ajp.2020.102083 PMID: 32283510
- Samadipour E, Ghardashi F, Aghaei N. Evaluation of risk perception of Covid-19 disease: A community-based participatory study. Disaster Med Public Health Prep. 2020:1–20. https://doi.org/10.1017/ dmp.2020.311 PMID: 32873355
- Xie K, Liang B, Dulebenets MA, Mei Y. The impact of risk perception on social distancing during the COVID-19 pandemic in China. Int J Environ Res Public Health. 2020; 17(17):6256. https://doi.org/10. 3390/ijerph17176256 PMID: 32867381
- Abdelrahman M. Personality traits, risk perception, and protective behaviors of Arab residents of Qatar during the COVID-19 pandemic. Int J Ment Health Addict. 2020:1–12.
- Daoust JF. Elderly people and responses to COVID-19 in 27 countries. PloS one. 2020; 15(7): e0235590. https://doi.org/10.1371/journal.pone.0235590 PMID: 32614889
- Masters NB, Shih S-F, Bukoff A, Akel KB, Kobayashi LC, Miller AL, et al. Social distancing in response to the novel coronavirus (COVID-19) in the United States. PloS one. 2020; 15(9):e0239025. https://doi. org/10.1371/journal.pone.0239025 PMID: 32915884

- Parsons Leigh J, Fiest K, Brundin-Mather R, Plotnikoff K, Soo A, Sypes EE, et al. A national cross-sectional survey of public perceptions of the COVID-19 pandemic: Self-reported beliefs, knowledge, and behaviors. PloS one. 2020; 15(10):e0241259. https://doi.org/10.1371/journal.pone.0241259 PMID: 33095836
- 36. Wolf MS, Serper M, Opsasnick L, O'Conor RM, Curtis L, Benavente JY, et al. Awareness, attitudes, and actions related to COVID-19 among adults with chronic conditions at the onset of the U.S. outbreak: A cross-sectional survey. Ann Intern Med. 2020; 173(2):100–9. <u>https://doi.org/10.7326/M20-1239</u> PMID: 32271861
- Salimi A, ElHawary H, Diab N, Smith L. The North American layman's understanding of COVID-19: Are we doing enough? Front Public Health. 2020;8. <u>https://doi.org/10.3389/fpubh.2020.00008</u> PMID: 32117848
- Abdelhafiz AS, Mohammed Z, Ibrahim ME, Ziady HH, Alorabi M, Ayyad M, et al. Knowledge, perceptions, and attitude of Egyptians towards the novel Coronavirus Disease (COVID-19). J Community Health. 2020:1–10. https://doi.org/10.1007/s10900-019-00710-0 PMID: 31372797
- Haftom M, Petrucka P, Gemechu K, Mamo H, Tsegay T, Amare E, et al. Knowledge, Attitudes, and Practices Towards COVID-19 Pandemic Among Quarantined Adults in Tigrai Region, Ethiopia. Infect Drug Resist. 2020; 13:3727–37. https://doi.org/10.2147/IDR.S275744 PMID: 33116693
- Kebede Y, Yitayih Y, Birhanu Z, Mekonen S, Ambelu A. Knowledge, perceptions and preventive practices towards COVID-19 early in the outbreak among Jimma university medical center visitors, Southwest Ethiopia. PloS one. 2020; 15(5). https://doi.org/10.1371/journal.pone.0233744 PMID: 32437432
- Honarvar B, Lankarani KB, Kharmandar A, Shaygani F, Zahedroozgar M, Rahmanian Haghighi MR, et al. Knowledge, attitudes, risk perceptions, and practices of adults toward COVID-19: A population and field-based study from Iran. Int J Public Health. 2020:1–9. https://doi.org/10.1007/s00038-019-01314-0 PMID: 31748922
- 42. Zhong Y, Liu W, Lee T-Y, Zhao H, Ji J. Risk perception, knowledge, information sources and emotional states among COVID-19 patients in Wuhan, China: A cross-sectional survey. Nurs Outlook. 2020.
- Harapan H, Anwar S, Nainu F, Setiawan AM, Yufika A, Winardi W, et al. Perceived risk of being infected with SARS-CoV-2: A perspective from Indonesia. Disaster Med Public Health Prep. 2020:1–16. https:// doi.org/10.1017/dmp.2020.351 PMID: 32907679
- Tran V-T, Ravaud P. COVID-19-related perceptions, context and attitudes of adults with chronic conditions: Results from a cross-sectional survey nested in the ComPaRe e-cohort. PloS one. 2020; 15(8): e0237296-e. https://doi.org/10.1371/journal.pone.0237296 PMID: 32760127
- Dryhurst S, Schneider CR, Kerr J, Freeman ALJ, Recchia G, van der Bles AM, et al. Risk perceptions of COVID-19 around the world. J Risk Res. 2020:1–13.
- 46. He S, Chen S, Kong L, Liu W. Analysis of risk perceptions and related factors concerning COVID-19 epidemic in Chongqing, China. J Community Health. 2020:1–8. https://doi.org/10.1007/s10900-019-00710-0 PMID: 31372797
- Costa MF. Health belief model for coronavirus infection risk determinants. Rev Saude Publica. 2020;54. https://doi.org/10.11606/s1518-8787.2020054002577 PMID: 32491053
- Ciancio A, Kampfen F, Kohler IV, Bennett D, Bruine de Bruin W, Darling J, et al. Know your epidemic, know your response: Early perceptions of COVID-19 and self-reported social distancing in the United States. PloS one. 2020; 15(9):e0238341. https://doi.org/10.1371/journal.pone.0238341 PMID: 32886671
- Plohl N, Musil B. Modeling compliance with COVID-19 prevention guidelines: The critical role of trust in science. Psychol Health Med. 2020:1–12. https://doi.org/10.1080/13548506.2020.1772988 PMID: 32479113
- Seale H, Heywood AE, Leask J, Sheel M, Thomas S, Durrheim DN, et al. COVID-19 is rapidly changing: Examining public perceptions and behaviors in response to this evolving pandemic. PloS one. 2020; 15 (6):e0235112. https://doi.org/10.1371/journal.pone.0235112 PMID: 32574184
- EI-Masry EA, Mohamed RA, Ali RI, Al Mulhim MF, Taha AE. Novel coronavirus disease-related knowledge, attitudes, and practices among the residents of Al-Jouf region in Saudi Arabia. J Infect Dev Ctries. 2021; 15(1):32–9. https://doi.org/10.3855/jidc.14243 PMID: 33571143
- Yıldırım M, Geçer E, Akgül Ö. The impacts of vulnerability, perceived risk, and fear on preventive behaviours against COVID-19. Psychol Health Med. 2021; 26(1):35–43. <u>https://doi.org/10.1080/</u> 13548506.2020.1776891 PMID: 32490689
- Lüdecke D, von dem Knesebeck O. Protective behavior in course of the COVID-19 outbreak—Survey results from Germany. Front Public Health. 2020; 8(567). <u>https://doi.org/10.3389/fpubh.2020.572561</u> PMID: 33072712
- 54. Abir T, Kalimullah NA, Osuagwu UL, Yazdani DMN-A, Mamun AA, Husain T, et al. Factors associated with the perception of risk and Inowledge of contracting the SARS-Cov-2 among adults in Bangladesh: Analysis of online surveys. Int J Environ Res Public Health. 2020; 17(14):5252. https://doi.org/10.3390/ ijerph17145252 PMID: 32708161

- Tooher R, Collins JE, Street JM, Braunack-Mayer A, Marshall H. Community knowledge, behaviours and attitudes about the 2009 H1N1 Influenza pandemic: A systematic review. Influenza Other Respir Viruses. 2013; 7(6):1316–27. https://doi.org/10.1111/irv.12103 PMID: 23560537
- 56. Robert Koch Institute. Coronavirus Disease 2019 (COVID-19)—Daily situation report of the Robert Koch Institute. 24/11/2020. Updated status for Germany 2020 [cited 2020 November 24]. Available from: https://www.rki.de/DE/Content/InfAZ/N/Neuartiges_Coronavirus/Situationsberichte/Nov_2020/2020-11-24-en.pdf?__blob=publicationFile
- 57. Betsch C, Wieler L, Bosnjak M, Ramharter M, Stollorz V, Omer S, et al. Germany COVID-19 Snapshot Monitoring (COSMO Germany): Monitoring knowledge, risk perceptions, preventive behaviours, and public trust in the current coronavirus outbreak in Germany. PsychArchives. 2020.
- Betsch C, Wieler LH, Habersaat K. Monitoring behavioural insights related to COVID-19. Lancet. 2020; 395(10232):1255–6. https://doi.org/10.1016/S0140-6736(20)30729-7 PMID: 32247323
- Betsch C, Korn L, Felgendreff L, Eitze S, Schmid P, Sprengholz P, et al. German COVID-19 Snapshot Monitoring (COSMO)—Wave 17 (21.07.2020). PsychArchives. 2020.
- Münnich R, Gabler S. Stichprobenoptimierung und Schätzung im Zensus 2011 [Sample optimization and estimation in the 2011 census]. In: Federal Statistical Office (Germany), editor. Statistik und Wissenschaft [Statistics and science]. 212012.
- World Health Organization. Regional Office for Europe. Survey tool and guidance: rapid, simple, flexible behavioural insights on COVID-19: 29 July 2020. Copenhagen; 2020 2020. Contract No.: WHO/ EURO:2020-696-40431-54222.
- Brewer NT, Chapman GB, Gibbons FX, Gerrard M, McCaul KD, Weinstein ND. Meta-analysis of the relationship between risk perception and health behavior: the example of vaccination. Health Psychol. 2007; 26(2):136–45. https://doi.org/10.1037/0278-6133.26.2.136 PMID: 17385964
- Bradley MM, Lang PJ. Measuring emotion: the Self-Assessment Manikin and the Semantic Differential. J Behav Ther Exp Psychiatry. 1994; 25(1):49–59. https://doi.org/10.1016/0005-7916(94)90063-9 PMID: 7962581
- SteelFisher GK, Blendon RJ, Ward JR, Rapoport R, Kahn EB, Kohl KS. Public response to the 2009 influenza A H1N1 pandemic: a polling study in five countries. Lancet Infect Dis. 2012; 12(11):845–50. https://doi.org/10.1016/S1473-3099(12)70206-2 PMID: 23041199
- **65.** Williams R. Using the Margins Command to Estimate and Interpret Adjusted Predictions and Marginal Effects. The Stata Journal. 2012; 12(2):308–31.
- Geçer E, Yıldırım M, Akgül Ö. Sources of information in times of health crisis: evidence from Turkey during COVID-19. J Public Health (Berl.). 2020. <u>https://doi.org/10.1007/s10389-020-01393-x</u> PMID: 33072495
- Allington D, Duffy B, Wessely S, Dhavan N, Rubin J. Health-protective behaviour, social media usage and conspiracy belief during the COVID-19 public health emergency. Psychol Med. 2020:1–7. <u>https:// doi.org/10.1017/S003329172000224X PMID: 32513320</u>
- Islam MS, Sarkar T, Khan SH, Mostofa Kamal A-H, Hasan SMM, Kabir A, et al. COVID-19-Related Infodemic and Its Impact on Public Health: A Global Social Media Analysis. Am J Trop Med Hyg. 2020; 103 (4):1621–9. https://doi.org/10.4269/ajtmh.20-0812 PMID: 32783794
- Okan O, Bollweg TM, Berens EM, Hurrelmann K, Bauer U, Schaeffer D. Coronavirus-related health literacy: A cross-sectional study in adults during the COVID-19 infodemic in Germany. Int J Environ Res Public Health. 2020; 17(15). https://doi.org/10.3390/ijerph17155503 PMID: 32751484
- 70. Kim S, Kim S. Analysis of the Impact of Health Beliefs and Resource Factors on Preventive Behaviors against the COVID-19 Pandemic. Int J Environ Res Public Health. 2020; 17(22):8666. <u>https://doi.org/ 10.3390/ijerph17228666 PMID: 33266386</u>
- Levkovich I, Shinan-Altman S. The impact of gender on emotional reactions, perceived susceptibility and perceived knowledge about COVID-19 among the Israeli public. Int Health. 2021. <u>https://doi.org/10.1093/inthealth/ihaa101</u> PMID: 33449111
- 72. Loss J, Boklage E, Jordan S, Jenny M, Weishaar H, El Bcheraoui C. Risikokommunikation bei der Eindämmung der COVID-19-Pandemie: Herausforderungen und erfolgversprechende Ansätze [Risk communication in containing the COVID-19 pandemic: challenges and promising approaches]. Bundesgesundheitsbla. 2021; 64(3): 294–303.
- 73. Tangcharoensathien V, Calleja N, Nguyen T, Purnat T, D'Agostino M, Garcia-Saiso S, et al. Framework for Managing the COVID-19 Infodemic: Methods and Results of an Online, Crowdsourced WHO Technical Consultation. J Med Internet Res. 2020; 22(6):e19659. https://doi.org/10.2196/19659 PMID: 32558655
- Visschers VHM, Wiedemann PM, Gutscher H, Kurzenhäuser S, Seidl R, Jardine CG, et al. Affect-inducing risk communication: Current knowledge and future directions. J Risk Res. 2012; 15(3):257–71.

- 75. Van den Broucke S. Why health promotion matters to the COVID-19 pandemic, and vice versa. Health Promot Int. 2020; 35(2):181–6. https://doi.org/10.1093/heapro/daaa042 PMID: 32297931
- 76. Paakkari L, Okan O. COVID-19: health literacy is an underestimated problem. Lancet Public Health. 2020; 5(5):e249–e50. https://doi.org/10.1016/S2468-2667(20)30086-4 PMID: 32302535
- 77. Sørensen K, Van den Broucke S, Fullam J, Doyle G, Pelikan J, Slonska Z, et al. Health literacy and public health: A systematic review and integration of definitions and models. BMC Public Health. 2012; 12:1–13. https://doi.org/10.1186/1471-2458-12-1 PMID: 22214479
- Abel T, McQueen D. Critical health literacy and the COVID-19 crisis. Health Promot Int. 2020. https://doi.org/10.1093/heapro/daaa040 PMID: 32239213
- Sentell T, Vamos S, Okan O. Interdisciplinary perspectives on health literacy research around the world: More important than ever in a time of COVID-19. Int J Environ Res Public Health. 2020; 17(9).
- Wegwarth O, Wagner GG, Spies C, Hertwig R. Assessment of German Public Attitudes Toward Health Communications With Varying Degrees of Scientific Uncertainty Regarding COVID-19. JAMA network open. 2020; 3(12):e2032335. https://doi.org/10.1001/jamanetworkopen.2020.32335 PMID: 33301021
- Mheidly N, Fares J. Leveraging media and health communication strategies to overcome the COVID-19 infodemic. J Public Health Policy. 2020; 41(4):410–20. https://doi.org/10.1057/s41271-020-00247-w PMID: 32826935